Daily

A. Replace Collection Canister

Midmark collection canisters are designed for single patient use only. Refer to collection canister manufacturer directions for replacement.

Bi-Annually

A. Clean Air Vents on Motors

Disconnect power. Wipe with a clean cloth to remove dust and debris.

Annually

A. Replace Vacuum Filter

Procedure is located in this guide.

B. Drain Moisture from Tank

Open service valve to drain any accumulated moisture in tank.

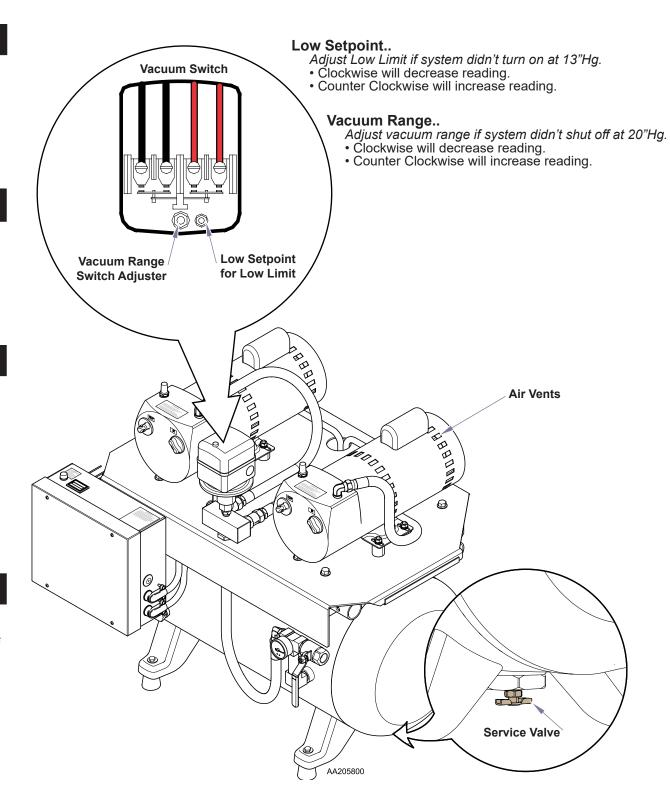
As Necessary

A. Vacuum Pump Flushing

Vacuum pump(s) can be flushed to remove deposits which build up on the pump vanes over time.
Removal of these deposits will help to maintain proper vane performance. Contact Midmark Service Technician.

B. Adjust Vacuum Setpoints

Adjust vacuum setpoints at initial setup or when needed. Procedure is located in this quide.



Maintenance Kits

Vacuum Filter

Order #: 77000796

Includes:

• 1 Filter (Order 2 per Head)

Flushing Solvent Order #: 77000699

Accessories

Exhaust

(PM-1 and PM-3) Order #: 77000894 (PM-4) Order #: 77000895

Includes.

Exhaust kit to vent PowerMax to the outside.

Surgical Operatory Recovery Room Package Order #: 77008037

Includes:

- Pkg of 5 Disposable Canisters (1200 cc)
- · DISS Free Flow Regulator
- Outlet Station: Vacuum DISS
- Conductive Tubing 6'
- · Vacuum Slide and Ring
- · Replacement Elbow

Disposable Canisters (1200 cc)

Order #: 002-1882-00

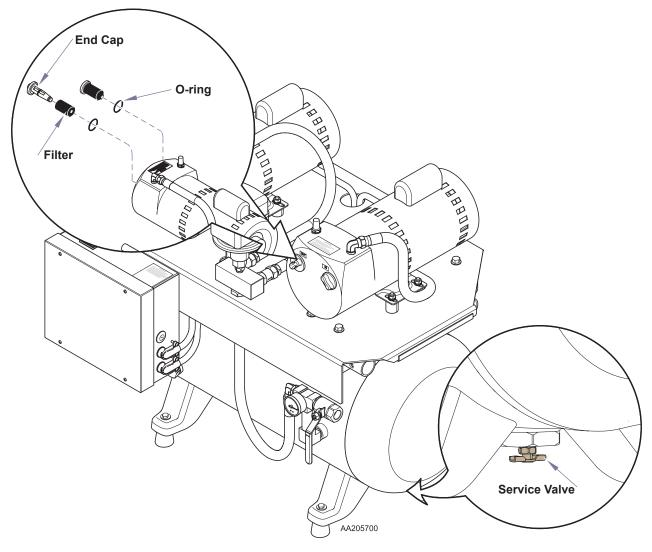
Includes:

Pkg of 5 Canisters

Midmark Corporation 60 Vista Drive Versailles, OH 45380 USA 1.800.643.6275 1.937.526.3662 midmark.com

Filter Replacement

- Shut off power at supply box.
 Vent tank by closing ball valve and opening service valve.
 Allow pump(s) to cool.
 Unscrew end cap from pump(s).
 Remove filter(s) and o-ring(s).
 Replace with new filter(s) and o-ring(s).




Warranty Information



Warranty Registration





PowerMax

High Performance Vacuum

Maintenance Guide

To ensure years of reliable service, follow the maintenance schedule outlined in this guide.

If service is required, contact your authorized

Midmark dealer.

Annual Maintenance Log		
Date:	Services Performed:	Technician: